

# Previsione Budget 2015

Assemblea Generale 16 Gennaio 2015



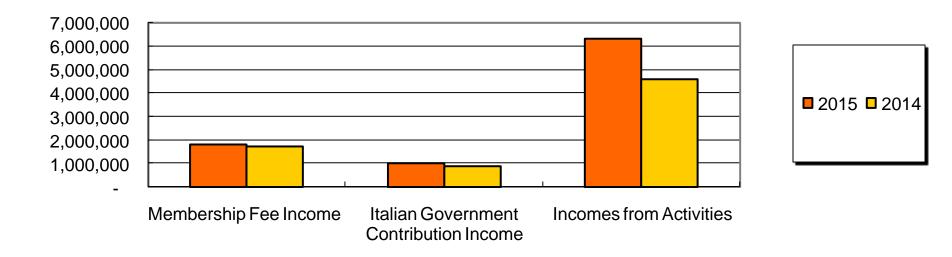
# **Incomes by Category**

Incomes by Category	Value in RMB at 31.12.2015	Value in RMB at 31.12.2014
Membership Fee Income	1,819,125	1,732,500
Italian Government Contribution Income	1,012,238	876,874
Incomes from Activities	6,318,156	4,580,051
Non-operating income	0	0
Total income	9,149,519	7,189,425

## **Incomes by Category**



#### Income by category



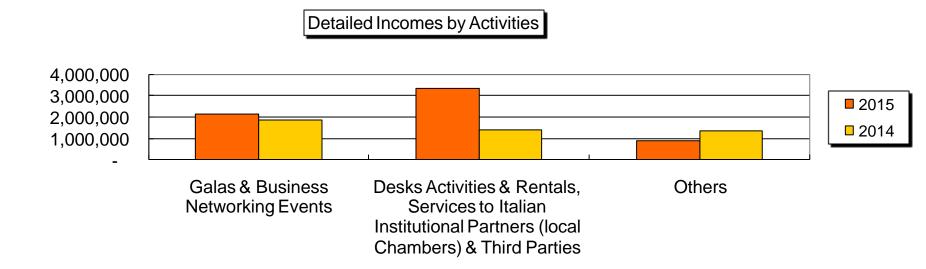
# **Detailed Incomes by Activities**



Detailed Incomes by Activities	2015	2014
Galas & Business Networking Events	2,121,101	1,858,192
Desks Activities & Rentals, Services to Italian Institutional Partners (local Chambers) & Third	2 225 570	1 291 202
Parties	3,325,570	1,381,202
Advertisment Services	18,990	30,260
Education & Training	131,482	242,081
Seminars & Conferences	59,800	186,087
Information & Consulting Services	661,213	882,229
Other Income	-	-
Income from activities	6,318,156	4,580,051

### **Detailed Incomes by Activities**







## **Detailed Expenses by Category**

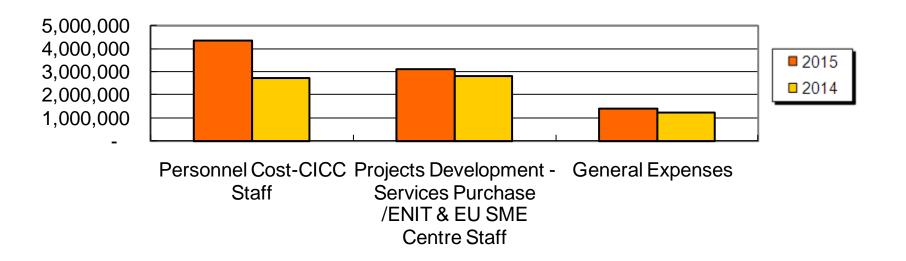


Detailed Expenses by Category	Value in RMB at 31.12.2015	Value in RMB at 31.12.2014
Personnel Cost-CICC Staff	4,342,598	2,737,112
Projects Development - Services Purchase /ENIT & EU SME Centre Staff & Third		
Parties	3,090,745	2,796,432
General Expenses	1,390,382	1,215,031
General Expenses	1,370,302	1,213,031
Others	119,552	245,033
Total costs	8,943,277	6,993,6 <mark>08</mark>

#### **Detailed Expenses by Category**



#### Detailed Expenses by Activities





#### Net Income for the Year



Net Income for the Year	2015	2014
Total in access	0 4 40 540	7 400 425
Total income	9,149,519	7,189,425
Total cost	8,943,277	6,993,608
Business tax for the year/VAT	206,242	236,665
Net income for the year	0	-40,848